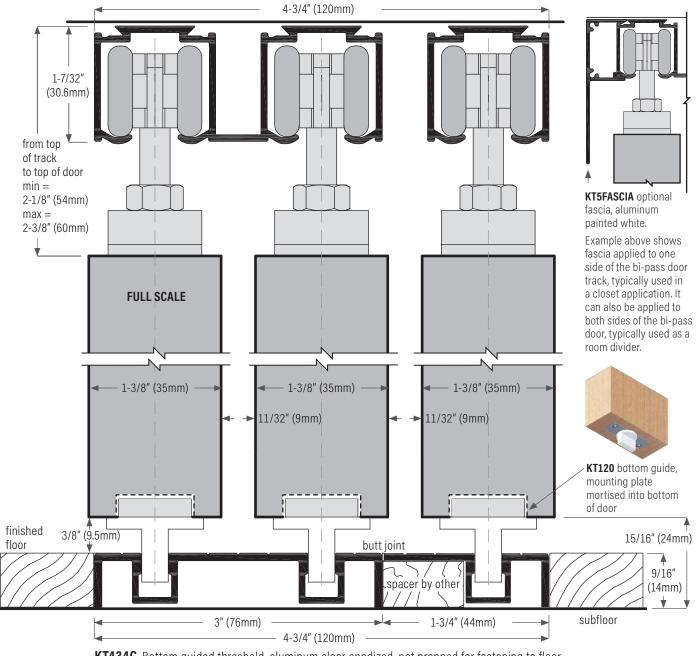
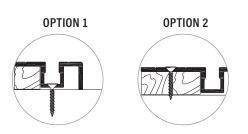
Thresholds for Bottom Guiding

Application example below shows bottom guiding threshold installed on subfloor with tile, hardwood or carpet adjacent to one or both sides.



KT434C Bottom guided threshold, aluminum clear anodized, not prepped for fastening to floor

Threshold supplied not drilled for fastening



Optional Bottom Guides



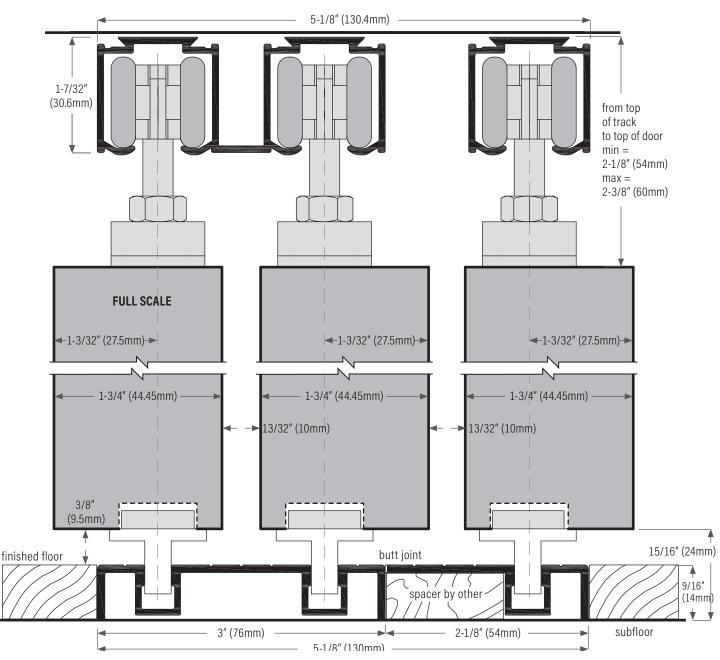
KT114 Bottom guide (plastic), spring loaded



KT119 Bottom guide (plastic) for floor channel



KT120 Bottom guide (metal and plastic) for floor channel



Application example below shows bottom guiding threshold surface mounted on finished floor

KT434C Bottom guided threshold, aluminum clear anodized, not prepped for fastening to floor

Optional Bottom Guides



KT114 Bottom guide (plastic), spring loaded

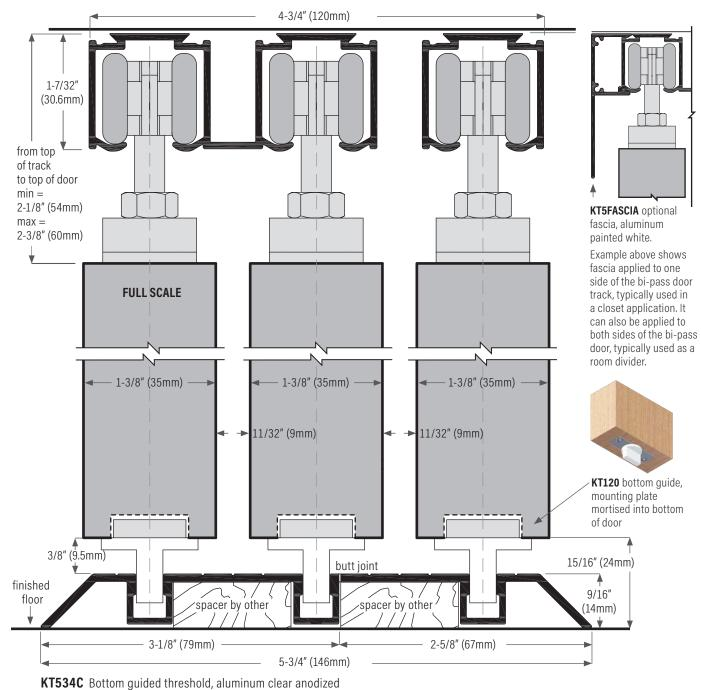


KT119 Bottom guide (plastic) for floor channel



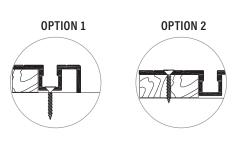
KT120 Bottom guide (metal and plastic) for floor channel

Thresholds for Bottom Guiding



Application example below shows bottom guiding threshold surface mounted on finished floor

Threshold supplied not drilled for fastening



Optional Bottom Guides



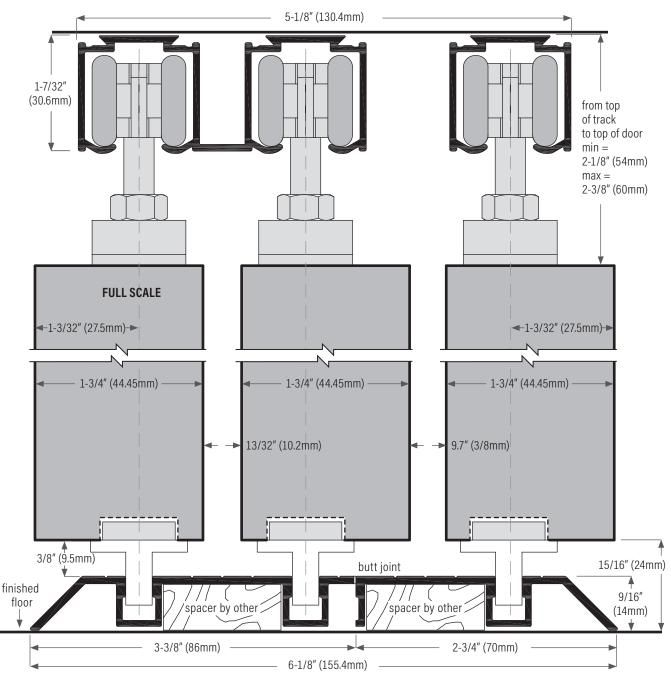
KT114 Bottom guide (plastic), spring loaded



KT119 Bottom guide (plastic) for floor channel



KT120 Bottom guide (metal and plastic) for floor channel



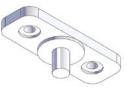
Application example below shows bottom guiding threshold surface mounted on finished floor

KT534C Bottom guided threshold, aluminum clear anodized

Optional Bottom Guides



KT114 Bottom guide (plastic), spring loaded



KT119 Bottom guide (plastic) for floor channel



KT120 Bottom guide (metal and plastic) for floor channel